

A to E

Assessment in Action

Name
Year group/Placement block
Ed Mentor team/Practice Assessor
University personal tutor

Main PEL: SR Lydia Jones,

PBE's: SR Amie Nuttall & CN Chris Proctor

Associate PEL's: CN Luke Hulton (Adults) & Kimberley Walton (Paediatrics)





Guidance

The A to E assessment is a widely used, standardised assessment utilised throughout healthcare in acute settings to "APIE" patient care.

Whats "APIE"?

- Assess
- Plan
- Implement
- and Evaluate

Good quality clinical assessment can be best learnt as a practical activity, as and when the circumstances arise.

Have this *A to E Assessment in Action* Booklet to hand whilst in the Ed and be on the look out for new patients with the presenting complaints detailed in the activity. Under the direct supervision of your Practice Assessor/Supervisors have a go at filling out the full assessment, followed up with a brief & informal reflective discussion.

- A Airway Worried about airway !SHOUT FOR HELP! & Pull Buzzer
- **B Breathing**
- C Circulation
- **D Disability**
- E Exposure

We assess each in order A down to E with a "LOOK/LISTEN/FEEL" approach only pausing when we spot a clinical need that requires recourse from the team.





Example

	Look	Listen	Feel
Airway	 Patent Dry occlusion Excessive salivation Direct trauma Facial/Lip Cyanosis (Hypoxia) Adjuncts NPA/OPA 	 Abnormal sounds which suggest obstruction. Wet occlusion (Suction) Gargling Heaving Passage of air from mouth/nose 	 Hands on chest wall to feel if for air entry Feel Unsure about the airway - ESCALATE ICU/ Ed consultant
Breathing	- o2 saturations (Hypoxemia) Use of Accessory muscles - Trapezium - Back muscles - Intercostal muscles - Tracheal tug - Respiratory Rate (RR)	- Wheeze - Crackles - Stridor - Peak Flow Does the patient require; o2 therapy/nebulisation - Tachypnoea (Thrombosis - Pulmonary - PE)	-See-saw breathing -Symmetrical breathing (Tension Pneumothorax) - C-Xray
Circulation	 Patients colour, Pale Cyanosis peripheries Central cyanosis Blood Pressure (BP) is IV/IO access required Send Bloods/ABG/VBG Cap Refill (<2) ECG 	 Blood gas results for electrolyte imbalance (Hypo/Hyperkalemia) (Hypo/Hypernatremia) Ultrasound of the heart (Cardiac Tamponade) IV Fluids prescribes 	Pulse-Rate/Rhythm/Depth Fast (tachycardia), Slow (Bradycardia), Regular/Irregular, Weak/Thready
MIND THE GAPPS) Glucose/AVPU/Pupils/ Pain/Seizures	- Altered Levels of Consciousness (Alert/Voice/Pain/ Unresponsive) - Pupils-PEARL (CT Head) - Blood Glucose BM's (Hypo/Hyperglycemia - ?DKA- ketones)	 New confusion (NC) Limb Weakness/Limb reflex (Thrombolysis) Glasgow Coma Scale (GCS) Does the patient look to be in pain Analgesia 	Temperature - (Hypothermia) or Pyrexia Antipyretics - Could it be SEPSIS Antibiotics (Abx)
Exposure	 Massive Blood loss/ Major haemorrhage G+S, Blood products (Hypovolemia) Drugs &/or Alcohol Chemicals (Toxins) Viruses (Corona/ influenza) 	Past Medical History PMH Allergies Recent change in Medication Recent surgery or immobility (Thrombosis - Coronary)	 Localised skin complaints, hot to touch/erythema/oedema Open Wounds, pseudomonas infection Infected Pressure soars SEPSIS, Antibiotics (Abx) Odorous Urine

Physiological/Neurological Observations - Nursing Interventions - H's & T's (Reversible Causes)

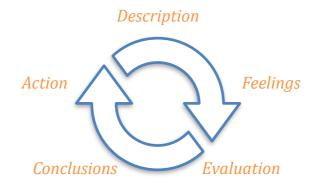
Now its your turn, look out for the following presenting complaints in Ed and Practice you're A to E assessment skills.





Shortness of Breath/Difficulty in Breathing - SOB/DIB

	Look, List	cen, Feel - Obs	'Neuros - Jo	obs - H's &	T's
Airway					
Breathing					
Circulation					
Disability					
Exposure					
o2% HR	Bp/	Temp	RR	BM	Peak

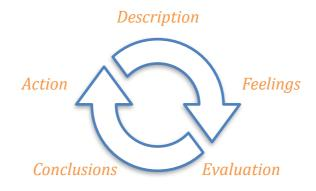






Seizures

	Look, List	cen, Feel - Obs	'Neuros - Jo	obs - H's &	T's
Airway					
Breathing					
Circulation					
Disability					
Exposure					
o2% HR	Bp/	Temp	RR	BM	Peak








Abdominal Pain - Abdo pain (AP)

	Look, Lis	ten, Feel - <mark>Obs</mark> ,	/Neuros - Jo	obs - H's &	T's
Airway					
Breathing					
Circulation					
Disability					
Exposure					
o2% HR	Bp/	Temp	RR	BM	Peak








<u>Diahorrea &/or Vomitting - D+V</u>

	Look, List	cen, Feel - Obs	'Neuros - Jo	obs - H's &	T's
Airway					
Breathing					
Circulation					
Disability					
Exposure					
o2% HR	Bp/	Temp	RR	BM	Peak







Exacerbation of Chronic Obstructive Pulmonary Disease - COPD

	Look, List	en, Feel - <mark>Obs</mark> ,	/Neuros - Jo	obs - H's &	T's
Airway					
Breathing					
Circulation					
Disability					
Exposure					
o2% HR	Bp/	Temp	RR	BM	Peak







Reduced Consciousness Level (Low GCS)

	Look, List	cen, Feel - Obs	'Neuros - Jo	obs - H's &	T's
Airway					
Breathing					
Circulation					
Disability					
Exposure					
o2% HR	Bp/	Temp	RR	BM	Peak

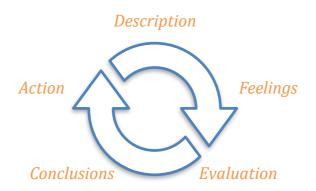






Febrile Child

	Look, Lis	ten, Feel - Obs	/Neuros - Jo	obs - H's &	T's
Airway					
Breathing					
Circulation					
Disability					
Exposure					
o2% HR	Bp/	Temp	RR	BM	Peak

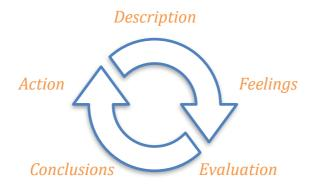






Unwitnessed Fall of dementia patient

	L	ook, Liste	en, Feel - <mark>Ob</mark>	s/Neuros	- Jobs - H's	& T's
Airway						
Breathing						
Circulation						
Disability						
Exposure						
o2% HR	Вр	/	Temp	RR	BM	_ Peak

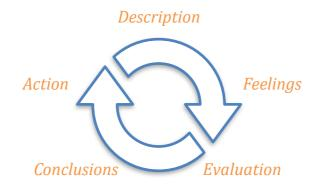






Post Rectal (PR) Bleeding

	Look, Lis	ten, Feel - <mark>Obs</mark> ,	/Neuros - Jo	obs - H's 8	ι T's
Airway					
Breathing					
Circulation					
Disability					
Exposure					
o2% HR	Bp/	Temp	RR	BM	Peak








Central Chest Pain (CCP)

	Look, Lis	ten, Feel - <mark>Obs</mark> ,	/Neuros - Jo	obs - H's &	ı T's
Airway					
Breathing					
Circulation					
Disability					
Exposure					
o2% HR	Bp/	Temp	RR	BM	Peak








Cardiac Arrest - Cardiopulmonary Resuscitation (CPR)

	L	ook, Liste	en, Feel - <mark>Ob</mark>	s/Neuros	- Jobs - H's	& T's
Airway						
Breathing						
Circulation						
Disability						
Exposure						
o2% HR	Вр	/	Temp	RR	BM	_ Peak







New Neurological Deficit - New confusion

	Look, List	cen, Feel - Obs	'Neuros - Jo	obs - H's &	T's
Airway					
Breathing					
Circulation					
Disability					
Exposure					
o2% HR	Bp/	Temp	RR	BM	Peak

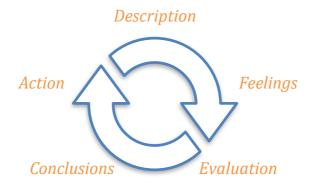






Head Injury - on Anticogulants

	L	ook, Liste	en, Feel - <mark>Ob</mark>	s/Neuros	- Jobs - H's	& T's
Airway						
Breathing						
Circulation						
Disability						
Exposure						
o2% HR	Вр	/	Temp	RR	BM	_ Peak








Hyperglycemia with Ketones (DKA)

	Look, Lis	ten, Feel - <mark>Obs</mark> ,	/Neuros - Jo	obs - H's &	ı T's
Airway					
Breathing					
Circulation					
Disability					
Exposure					
o2% HR	Bp/	Temp	RR	BM	Peak

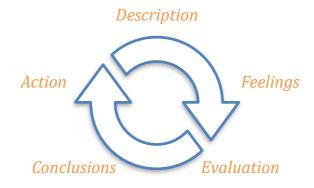






New Neurological Deficit - Limb Weakness with Slurred Speech

	Look, List	cen, Feel - Obs	'Neuros - Jo	obs - H's &	T's
Airway					
Breathing					
Circulation					
Disability					
Exposure					
o2% HR	Bp/	Temp	RR	BM	Peak








Leg Oedema/Erythema

	Look, List	en, Feel - <mark>Obs</mark> ,	/Neuros - Jo	obs - H's &	T's
Airway					
Breathing					
Circulation					
Disability					
Exposure					
o2% HR	Bp/	Temp	RR	BM	Peak







Post Vaginal (PV) Bleeding

	Look, List	ten, Feel - <mark>Obs</mark> ,	/Neuros - Jo	obs - H's &	T's
Airway					
Breathing					
Circulation					
Disability					
Exposure					
o2% HR	Bp/	Temp	RR	BM	Peak








Urine Retention

	L	ook, Liste	en, Feel - <mark>Ob</mark>	s/Neuros	- Jobs - H's	& T's
Airway						
Breathing						
Circulation						
Disability						
Exposure						
o2% HR	Вр	/	Temp	RR	BM	_ Peak

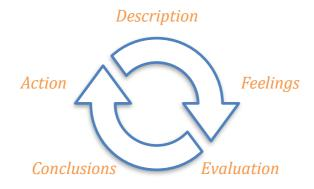






Suicidal Thought with an Intentional Overdose of

	Look, Lis	ten, Feel - <mark>Obs</mark> ,	/Neuros - Jo	obs - H's &	r T's
Airway					
Breathing					
Circulation					
Disability					
Exposure					
o2% HR	Вр/	Temp	RR	BM	Peak







Alcohol Withdrawals

	L	ook, Liste	en, Feel - <mark>Ob</mark>	s/Neuros	- Jobs - H's	& T's
Airway						
Breathing						
Circulation						
Disability						
Exposure						
o2% HR	Вр	/	Temp	RR	BM	_ Peak








Hypoglycemic Event

	Look, List	en, Feel - Obs	/Neuros - Jo	obs - H's &	z T's
Airway					
Breathing					
Circulation					
Disability					
Exposure					
o2% HR	Bp/	Temp	RR	BM	Peak

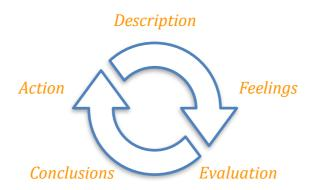






Reflective Practice

You may wish to have written reflections on your completed *A to E***Assessment in Action** to incorporate into your university Personal Development Portfolio. Please find below a template for reflections.

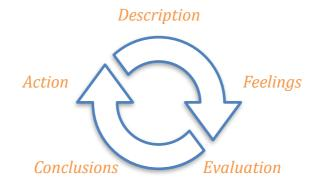


Description	
Feelings	
Evaluation	
Conclusions	
Action	





	Look, Lis	ten, Feel - Obs	/Neuros - Jo	obs - H's &	z T's
Airway					
Breathing					
Circulation					
Disability					
Exposure					
o2% HR	Bp/	Temp	RR	BM	Peak







You have come to the end of the *A to E Assessment in Action* activity. If you have any further A to E assessments you feel you have not covered please feel free to use the last page and enter your own title/presenting complaint.

If you have enjoyed this exercise and wish to learn more you maybe interested in our *Directed Studies* activity which can be found in the Student Resource File & on the Desktop.

Alternatively If you think you might enjoy some *Spoke Placements* why not explore the possibilities of this with your Practice Assessor, information can be found in the Student Resource file & on the Desktop.